


17. – 21. 3. 2025 Frankfurt am Main



Facts & figures

World's leading trade fair for HVAC + Water





ISH 2025 – Number of visitors and exhibitors















94% Overall visitor satisfaction level among visitors

Provisional figures. Status March 2025

messe frankfurt

2,182 Exhibitors in total



615 28% Exhibitors from Germany







80% Overall exhibitor satisfaction level among exhibitors



ISH 2025 – Visitor structure by economic sector

29% Skilled trades

20% Industry

19% Other*

inc. universities and research institutes (3 %) and school/university students, people not in employment (10 %)

00



9% Trade

ماقک

P

T

Engineering and planning office 8%

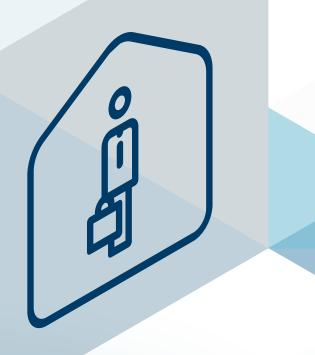
7% Construction and real estate

Utilities, building and energy services 6%

Local authorities and municipal facility 2%



ISH 2025 – Visitors objectives and purchasing decisions



Visitors objectives

45%

28%

24 %

Seeing and getting to know new products

43%

Increasing specialist knowledge

Seeing and getting to know different product varieties

Finding new cooperation partners and suppliers

23%

Gaining an overview of market activity

Comparing competitors

21%

8%

23%

Cultivating existing business contacts

21%

8% decisions

Promoting own products and services, attending as a sales partner

Professional guidance, career change **5%** and job seeking

messe frankfurt

Networking and exchanging information

Preparing for and making purchasing

Purchasing decisions

20% Decisive 22% Collective **20%** Consultative 38%

No influence*

* School / university students, people not in employment (10 %)



ISH 2025 – Top 10 visitor countries outside Germany



163,237 visitors from 154 countries

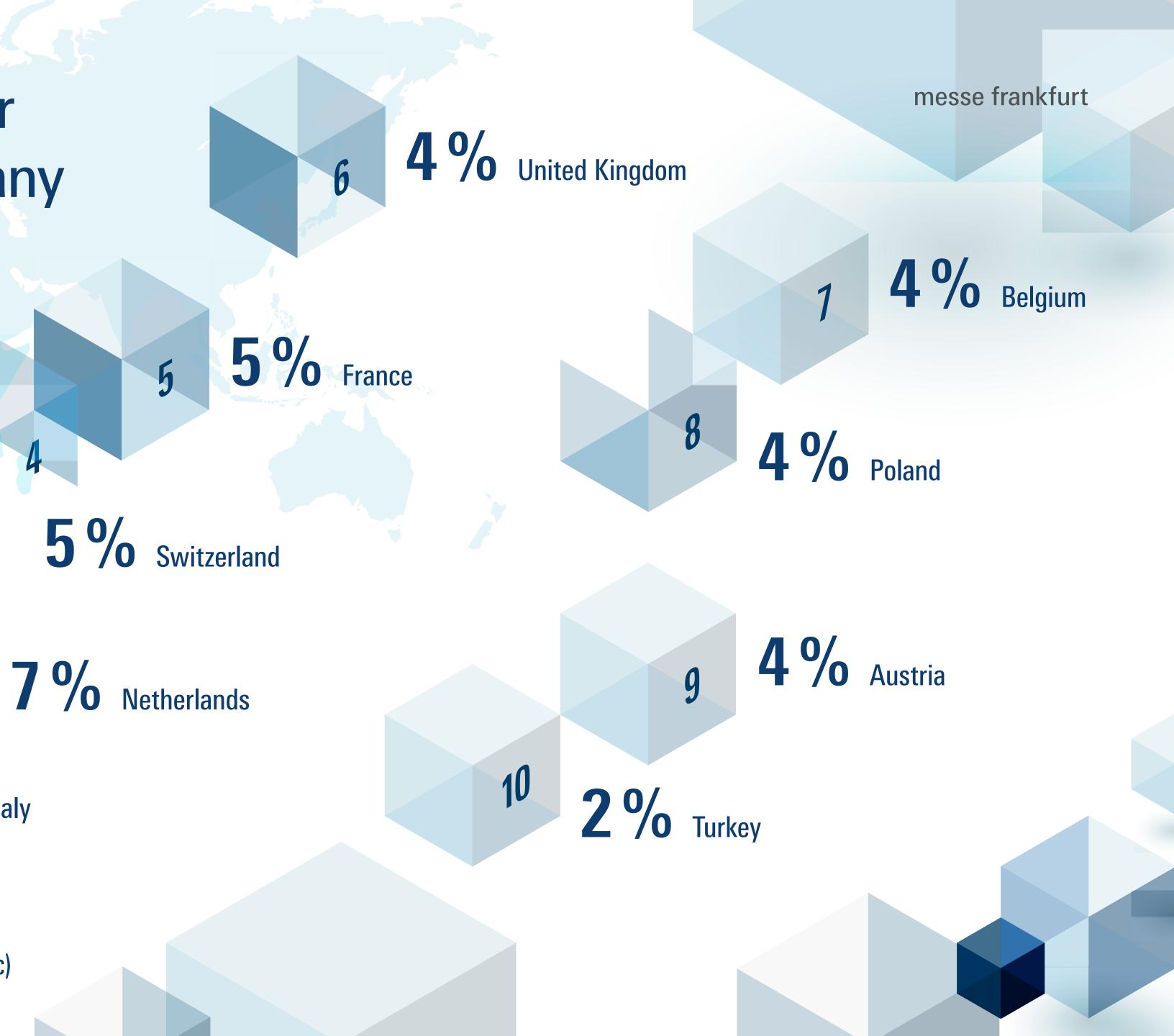
90,560 (55 %) **Visitors from Germany** 72,677 (45 %) **Visitors International**

10% China (People's Republic)

2

/ **0/** Italy

Provisional figures. The % figures for the countries are rounded. Status March 2025




ISH 2025 – Trade visitors are interested in





24% Water-Bearing Systems





20% Intelligent Building Management

messe frankfurt



30% Installation



12% Software



47% Heat Generation



Sanitary & HVAC Production 25%

NB: respondents could select more than one answer





Save the date

15. – 19. 3. 2027

Follow us on social media



135,484Followers







Status March 2025

